Gstar

BISTAR

GSP7F54M GSP7F54M(H) 108-cell

395 - 415W
10BB Half-cut Mono Perc

SYSTEM & PRODUCT CERTIFICATES

- IEC 61215 / IEC 61730 / UL 61730
- ISO 9001: 2015 Quality Management System
- ISO 14001: 2015 Environment Management System
- ISO 45001: 2018 Occupational Health and Safety Management Systems







PERFORMANCE WARRANTY









Standard Performance Warranty







10BB Half-cut Cell Technology

New circuit design, lower internal current, lower Rs loss Ga dopped wafer, attenuation < 2% (1st year) $/ \le 0.55\%$ (Linear)



Significantly Lower the Risk of Hot Spot

Special circuit design with much lower hot spot temperature



Lower LCOE

2% more power generation, lower LCOE



Excellent Anti-PID Performance

2 times of industry standard Anti-PID test



IP68 Junction Box

High waterproof level

ELECTRICAL CHARACTERISTICS

Testing Condition	STC	NMOT								
Maximum Power (Pmax/W)	395	294	400	298	405	302	410	306	415	310
Operating Voltage (Vmpp/V)	30. 85	28.8	31.05	29. 0	31. 24	29. 2	31. 43	29.3	31. 64	29.6
Operating Current (Impp/A)	12.81	10. 23	12.89	10.30	12. 97	10.36	13. 05	10. 42	13. 13	10. 48
Open-Circuit Voltage (Voc/V)	36. 75	34.6	37. 00	34.8	37. 25	35. 1	37. 50	35.3	37. 75	35. 5
Short-Circuit Current (Isc/A)	13. 69	11.04	13. 78	11. 11	13.86	11. 17	13. 94	11. 24	14. 02	11. 30
Module Efficiency (%)	20.	20	20.	50	20.	70	21.	. 00	21.	. 30

STC: Irradiance 1000W/m², Spectra at AM1.5, Module Temperature 25 $^{\circ}$ C. Power output tolerance: 0~+5W, Test uncertainty for Pmax: $\pm 3\%$ NMOT: Irradiance 800W/m², Spectra at AM1.5, Ambient Temperature 20 $^{\circ}$ C, Wind speed 1m/s

MECHANICAL CHARACTERISTICS

Cell Type	Monocrystalline Silicon (10Busbar)		
No. of Cells	108pcs in series (6*18)		
Module Dimensions	1722*1134*30mm (67.80*44.65*1.18inches)		
Weight	21.5kg (47.4lbs.)		
Front Glass	3.2mm AR Coating Tempered Glass		
Frame	Anodized Aluminium Alloy		
Junction Box	IP68, 3 Bypass Diodes		
Output Cables	4mm² (IEC), 12AWG(UL) 300mm in Length or Customized Length		
Connectors	T01/LJQ-3-CSY/MC4/MC4-EV02		

APPLICATION CONDITIONS

Maximun System Voltage	1000V/1500V/DC
Operating Temperature	-40° C~+85° C
Maximun Series Fuse	25A
Safety Protection Class	ClassII
Mechanical Load (Front side)	5400Pa
Mechanical Load (Back side)	2400Pa

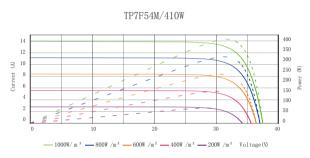
TEMPERATURE CHARACTERISTICS

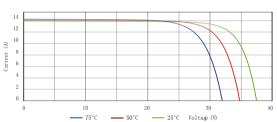
Temperature Coefficient of Pmax	−0.35%/° C
Temperature Coefficient of Voc	−0. 26%/° C
Temperature Coefficient of Isc	+0.048%/° C
Nominal Module Operating Temperature(NMOT)	43±2° C

PACKING CONFIGURATION

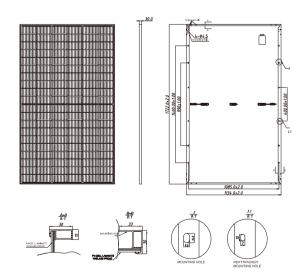
Pieces Per Pallet	36	36 (USA)
Pieces Per Container(40'HQ)	936	828

I-V CURVE





TECHNICAL DRAWINGS





The specification and key features described in this datasheet may deviate slightly and are not guaranteed. Due to ongoing innovation, R&D enhancement, g-star, Ltd. reserves the right to make any adjustment to the information described herein at any time without notice. Please always obtain the most recent version of the datasheet which shall be duly incorporated into the binding contract made by the parties governing all transactions related to the purchase and sale of the products described herein.